# Welcome to Patapsco Middle

# **Back to School Knight**







VISION: Every student and staff member embraces diversity and possesses the skills, knowledge and confidence to positively influence the larger community.



MISSION: HCPSS ensures academic success and social-emotional well-being for each student in an inclusive and nurturing environment that closes opportunity gaps.

More information: www.hcpss.org/scta

# School and System News and Information



Email
School news, HCPSS News,
emergency notices



Text
Urgent/emergency
notices only



HCPSS website www.hcpss.org

Systemwide news and information resource



Patapsco website pms.hcpss.org

School news, calendar, clubs, staff directory; more

### Social Media

Patapsco Twitter: @hcpss\_pms

Patapsco Facebook: www.Facebook.com/pms.hcpss.org

Patapsco Instagram: @patapscoms



HCPSS Facebook: <a href="https://www.facebook.com/HoCoSchools">www.Facebook.com/HoCoSchools</a>

HCPSS Twitter: <a href="www.Twitter.com/HCPSS">www.Twitter.com/HCPSS</a>

HCPSS Instagram: instagram.com/hocoschools

HCPSS Flickr: flickr.com/photos/hcpss

Superintendent Twitter: https://twitter.com/mjmsuper







# **HCPSS Mobile App**

### Free download on App Store:

- •iPhone
- iPad
- Android



### Mental Health and Student Supports

School Counselor: Kendra Lee (A-L) and Morgan Kempthorn (M-Z)

School Psychologist: Dr. Antoinette Goldthrite

International Liaison: Jamie Kim

Pupil Personnel Worker: Catherine Chapman

More information:

www.hcpss.org/supports/mental-health-wellness



Synergy Student Information System

Canvas
Learning System

**Family File** 

www.hcpss.org/connect

# **Update Student Information**





Student Information System

- Parent contact information
- Medical data and contacts
- After-school transportation
- Data privacy preferences

Athletic participation forms

### HCPSS Connect: How to Get Help

### **Login Assistance:**

Contact Jennifer Douglass at

jennifer\_douglass@hcpss.org

Or call the school

### **Guides and Resources:**

www.hcpss.org/connect





### Canvas: What to Expect













Course Homepage:

Overview

Student privacy information

Resources

Calendar dates/events

**Announcements** 

Student skill building (grade appropriate)

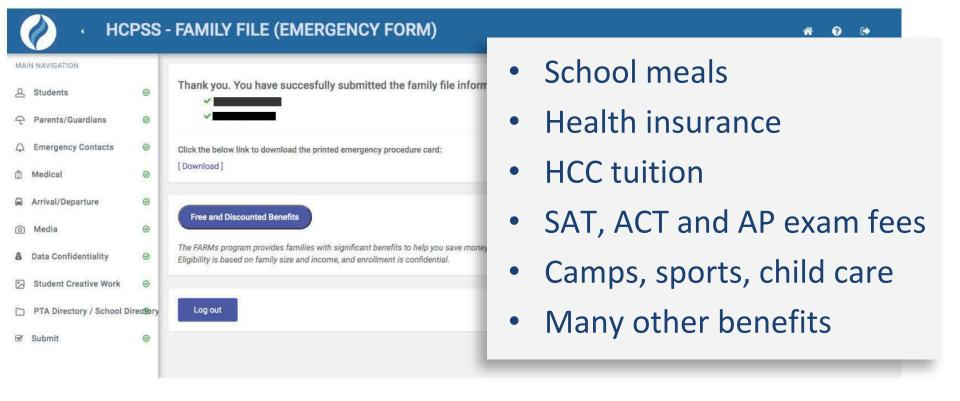
Have Canvas Questions? Click the Orientation box on the Canvas homepage to access Parent Guides





# Free and Reduced-Price Meals (FARMs)

Qualifying families can receive free or reduced-cost:



# Free and Reduced-Price Meals (FARMs)

**Step 1:** Visit <a href="https://www.hcpss.org/farms/">www.hcpss.org/farms/</a>

Step 2: Click "Apply Online" to begin the online application process

**HCPSS WEBSITE** How to Apply

Please submit only one application per household. Families that need computer or language assistance to apply online, please contact your child's school.

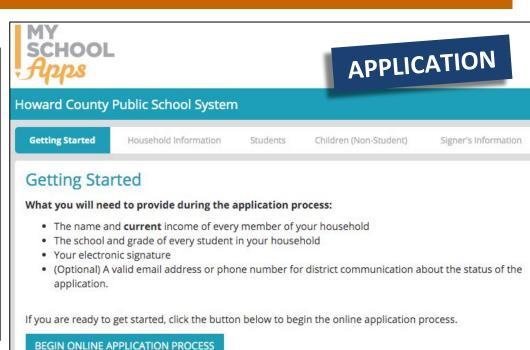
View the federal income eligibility guidelines.

### Online

APPLY ONLINE

(ADDITIONAL LANGUAGES AVAILABLE)

· After the online application has been submitted and reviewed, eligibility notifications will be sent via email/mail.



# **Community Resources**

Several organizations in Howard County offer services and resources for students and families.



www.hcpss.org/community-news-and-programs/


### Sample Virtual Instructional Schedule

Sample schedules can be found online

www.hcpss.org/2020-2021/



### Attendance



### Monday, Tuesday, Thursday and Friday

• MS & HS attendance is taken for each class

**Wednesday** (complete at least one item during the week)

- Submit assignment to one teacher
- Engage in synchronous instruction with an HCPSS teacher
- Complete work in the Canvas learning management system

# Grading

Student grading will follow traditional grading practices.

Parents should check Canvas for updates on performance.




### **Special Education Services**

Each student's IEP or IFSP team, which includes the parent, will discuss how the student's current plan will be implemented for 2020-21.

The previous individualized continuity of learning (ICOL) plans will no longer be used.

Parents will be contacted at the start of the school year on how best to provide services for their child in a virtual environment.



### **School Meal Services**

### **Grab-and-Go Meal Service**

Breakfast: 8am-9am

**Lunch**: 10:45am-12:45pm

Weekdays at all HCPSS schools

(except Burleigh Manor MS & Hammond HS)

Meals will be provided at no cost to any HCPSS student, and all children 18 and under, through December 31, 2020, subject to U.S. Department of Agriculture funding availability.

\* Students may receive meals at any location



### Supporting Instruction at Home

**HCPSS** offers best practices to support families in transitioning to virtual instruction in the home environment



https://www.hcpss.org/2020-2021/supporting-instruction/

# Obtaining a Device

### To identify your need for a Chromebook or internet:

- 1. Parents/guardians should log in to HCPSS Connect.
- 2. From the left menu, last choice, select "More Options" then choose "Student Technology" from the center of the screen.
- 3. On the HCPSS Student Technology screen, use the drop down arrows to indicate the Technology Requested for each student. Changes are saved immediately.
- 4. If a device has already been issued, it will appear in the inventory list. If a student already has a device issued, a new request will not be processed.
- 5. Families will receive a confirmation email with necessary information, including pickup location, date and time.

### Thank you for coming this evening!! Now you may virtually visit your student's classes!

Use your student's class codes to access periods 1-4 for semester one courses.

# PMS-firstinitialLASTNAME-PD# PMS-mbabe-PD1

Period 1: 6:35 - 6:45 PM

Period 2: 6:48 - 6:58 PM

Period 3: 7:01 - 7:11 PM

Period 4: 7:14 - 7:24 PM

3 minutes in between each period to log-out of the class and log-into the new class using Google Meet and your student's HCPSS credentials

